Mechanical Grain Conveying



Efficient Mechanical Conveying Solutions



KBE Bucket Elevators





Compact drive solution with bevel gear motor.



Elevator boot inlet.



Tension of the bucket is easily done by adjusting the pulley at the elevator boot.



Access to elevator boot emptying.

KBE bucket elevators are used for energy-efficient and gentle vertical conveying of grain etc. up to 25 m with capacities between 20-120 tonnes per hour.

Includes the following

- Modular system with easy extension to the desired conveying height
- Weather-proof galvanized surfaces
- High efficiency bevel gear motor with minimal space requirement
- Shuttered inlet
- Belt tightening at elevator boot
- · Cleaning hatch in elevator boot
- Wide range of adaptors for inlet and outlet

Accessories - Wide range for optimum adaptation

- Back stop preventing the belt from running backwards with subsequent blockage of the elevator
- Speed sensor for control of belt speed
- Rain covers for motor, sensor and return valve
- Spigot for dust extraction from elevator pipes
- Oil resistant belt for e.g. conveying of rape
- Plastic buckets for sensitive crops
- Spacers between the belt and buckets for self-cleaning conveyance





The back stop prevents the elevator belt from running backwards (optional).



The speed sensor signals when the bucket $\;\;$ Dust suction spigot (optional). belt stops (optional).





Assembly of belt - mounting of buckets with self-locking nuts.

Technical specifications

	KBE 20	KBE 40	KBE 60	KBE 80	KBE 100	KBE 120
Capacity 700 kg/m³ 15% H ₂ O, t/h	20	40	60	80	100	120
Material thickness extensions, mm	1.5	1.5	1.5	1.5	1.5	1.5
Material head and bottom, mm	3	3	3	3	4/3	4/3
Extensions standard, m	2.5 - 1.0 - 0.5 - 0.25					
Belt speed, m/sec	2.8	2.8	2.8	2.8	3.0	3.0
Belt width, mm	150	150	200	200	230	230
Buckets, per m	6	12	8	10.5	7.5	9
Motor power, kW	1.1 - 3.0	2.5 - 5.5	3.0 - 7.5	4.0 - 9.2	5.5 - 15	7.5 - 15

KCC Chain Conveyor





Bevel gear motor with high efficiency.



Extension with side inlet and capacity control.



Intermediate Inlet with capacity control.



Motor rain cover for outdoor installation.

KCC chain conveyors are used for horizontal conveying of grain and can be built in lengths of up to 50 m. Conveying capacities of up to 120 t/h (750 kg/m³)

Benefits

- Quick and easy assembly for different conveying distances using standard modular system of extensions.
- All modules are made from galvanized steel
- Suitable for outdoor installation
- The conveyor is supplied with a 10 mm PEHD-reinforced base
- High efficiency bevel gear motor with minimal space requirements
- Overflow flap with switch on drive unit
- · Cleaning buckets with carriers every approx. 2m chain
- Extensions with side inlet for installation in grain pit

- Intermediate outlet, manual or electric operation
- Inlet with capacity control
- Wide range of inlets to fit different standard pipe diameters
- Capacity control for chain conveyors with side inlets
- Rain cover for bevel gear motor
- Cleaning brush on intermediate outlet to avoid overflow





Conveying chain is fitted as standard with cleaning buckets.



Intermediate outlet fitted in the conveyor base. Operated manually or electrically.



Return section with equipment for tensioning of conveying chain.



Drive section with outlet and over-flow.

	KCC 40	KCC 60	KCC 80	KCC 100	KCC 120
Capacity 700 kg/m³ 15% H ₂ O, t/h	40	60	80	100	120
Material thickness extensions, mm	2/3	2/3	2/3	2/3	2/3
Chain speed, m/sec	0.6	0.6	0.6	0.6	0.6
Spacing of carriers, mm	200	200	200	250	250
Standard extensions, m	2.97 - 1.27 - 0.67 - 0.37				
Length of drive and tensioning section, m	1.0				
Cross-section of conveyor w x h, mm	230 x 310	230 x 360	330 x 360	330 x 410	330 x 510
Motor power, kW	1.5 - 5.5	2.2 - 7.5	2.2 - 9.2	3.0 - 11.0	3.0 - 15.0

KCA Chain Conveyors





Bevel gear motor provides compact



Extension with side inlet.



KCA chain conveyor for inclined convey- 45° angle bend for KCA chain conveyor. ing along silo roof

KCA chain conveyors are used for conveying of grain when inclined conveying up to 45° is needed. Capacities from 60 to 120 t/h.

Benefits

- Wide range of standard extension modules
- Galvanized external conveyor surfaces
- Suitable for outdoor installation
- Bevel gear motor means high efficiency and easy installation.
- Low noise levels thanks to PEHD carriers on the conveyor chain
- Overall length up to 50 m, depending on layout and capacity.
- Extensions with side inlet for horizontal installation in grain pit


Our standard range of straight extensions and angle pieces provides easy solutions to both horizontal and inclined conveying.

- 30° and 45° angle sections from horizontal to inclined and inclined to horizontal conveying
- Drive unit with chain tensioner
- Range of standard inlets and outlets
- Manual or motorised intermediate outlet
- Transmission for bucket elevator intakes
- Rain cover for bevel gear motor
- Blockage cut-out switch at drive and return end.





 ${\it Motorized\ intermediate\ outlet}.$



Drive unit with tensioning section with outlet connected to KBE inlet.



KCA chain conveyor with angle section from inclined to horizontal conveying.



Chain conveyor mounted on silo roof. Rain cover for bevel gear motor

	KCA 60	KCA 80	KCA 120	
Capacity 700 kg/m³ 15% H ₂ O, t/hour	60	80	120	
Material thickness extensions, mm	2/3	2/3	2/3	
Chain speed, m/sec	0.82	0.77	0.6	
Carrier spacing	200	200	250	
Extension cross-section w x h	230 x 410	330 x 410	430 x 550	
Standard extensions, m	2.97 - 1.27 - 0.67 - 0.37			
Drive unit with chain tensioner	+	+	-	
Maximum length, m	50	40	48	
Motor power, kW	3.0 - 11.0	3.0 - 11.0	4.0 - 15.0	

BCB Belt Conveyors



Drive unit with gear motor.

Intake BCB 45.

Movable intake.

Motorized discharge unit for BCB 45.

BCB belt conveyors are used for horizontal or inclined conveying of grain up to 15°. The capacity is up to 80 t/h over 100 m. Capacity is reduced at inclined conveying.

Benefits

- Modular system that provides flexible solutions based on standard components
- Low energy consumption
- Self-cleaning conveying
- Belt conveyor for 60 and 80 t/hour is galvanized for outdoor installation.
- One-way or two-way conveying.
- Infinite discharge points

- Discharge unit, that can be moved lengthwise along the conveyor belt, for discharge on both sides of the belt
- Inlet that can be run on the conveyor
- Cover and dust guard below the belt
- Speed sensor for control of belt speed
- Multiple intakes on the same belt
- Scraper to clean the belt



Cover for BCB 45.

Dust guard below belt conveyor.

Solution with two belts fitted at a 90° angle. The lower conveyor belt can move lengthwise.

	BCB 45	BCB 60	BCB 80	
Capacity 700 kg/m³ 15% H ₂ O, t/hour	45	60	80	
Belt speed, m/sec	2.2	2.36	2.36	
Belt dimensions t x w, mm	3.2 x 300	5.5 x 400	6 x 500	
Material thickness extenders, mm	1.5	2	2	
Standard extensions, m	2.0 - 1.0 - 0.33	2.0 - 1.0 - 0.5		
Belt support	Steel trough	Low friction rails	Rollers	
Dimension drive rollers Ø, mm	175	300	300	
Maximum length, m	50	80	100	
Transmission	Belt drive gear	Gear motor	Gear motor	
Motor power, kW	2.2 - 4.0	2,2 - 2x4,0	2,5 - 2x3,0	

CFG Chain Elevators





Chain elevator for filling silos.



Chain elevator with side auger on both sides in grain pit.



Elevator head with gear motor.



Inlet directly in the lower section of the

The CFG chain elevator is an excellent solution for conveying capacity requirements of 20-40 t/h. CFG chain elevator can be adjusted for conveying at all inclinations from horizontal to vertical.

Solutions with

- Trough inlets
- Side auger connected to elevator boot
- Side auger with motor at elevator boot
- Motor in end of side auger
- Closed elevator base, inlet on downpipe shaft
- 90° angle
- 45° angle


Benefits

- Flexible modular system which offers many options for conveying solutions
- Single motor for horizontal and vertical conveying
- Galvanised surfaces for outdoor installation
- Gear motor or belt drive
- Rain cover for motor
- Open auger troughs for grain pit. Closed auger troughs for horizontal conveying.
- · Low inlet height
- Standard range of connection pipes
- Guy wire system permits up to 15 m between supports indoors and 10 m outdoors for horizontal conveying.





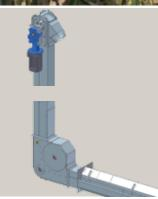
Side auger with gear motor connected to the elevator boot.



Extensions with side inlet to CFG chain elevator/conveyor.



Chain elevator with 45° angle. Drive section with belt drive




Chain elevators for horizontal and vertical conveying. Side inlets for horizontal section.

	CFG 20	CFG 40	
Capacity 700 kg/m³ 15%H ₂ O, t/hour	20	40	
Material thickness extensions, mm	1.5	1.5	
Elevator shaft dimensions w x d, mm	164 x 278	228 x 278	
Chain speed, m/sec	1.6 - 1.75	1.6 - 1.75	
Standard extensions, m	2.5 - 2.0 - 1.0 - 0.25 - 0.125		
Outlet connection	OK 160	OK 200	
Overall length (maximum vertical + horizontal), m	20	20	
Motor power, kW	1.5 - 5.5	1.5 - 5.5	

CFG Chain Elevators

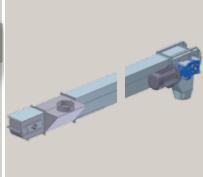




Chain elevator with angle for combined vertical and 55° inclined conveying.



Inlets can be fitted on both sides of the elevator casing downpipe side.



Horizontal conveyor around the inlet. Drive Chain elevator from the grain pit delivsection with gear motor.



ers the grain to the flexible foot on the next elevator.

Angle Elevator

If you need a conveyor to work both horizontally and vertically, the angle elevator provides the solution.

Benefits

Grain is initially conveyed vertically through an angle piece that changes the conveying from vertical to 55° inclination.

- Needs only connection to a single motor.
- Inlets are fitted to the elevator shaft on the downpipe side, either at the rear or on the sides.
- Compact solution for filling storage e.g. silos
- Optional gear or belt drives.

	FLG 12	FLG 16	FLG 20		
Capacity 700 kg/m³ 15% H ₂ O, t/hour	12	16	20		
Diameter auger screw Ø, mm	135				
Inclination of auger screw, mm	60 90		125		
Length of elevator drive, m		6			
Length of motor drive at auger end, m	4				
Length of motor drive at elevator boot, m	7.5				
Length of motor drive at elevator boot, closed trough, m	18				

DTA Trough Auger






Intermediate outlet with rack and pinion for control using cord drive



Intermediate bearings are standard in each extension connector.



Intermediate outlet for manual control.



Multiple inlets can be fitted.

Trough augers are the most economical solutions for horizontal conveying. DTA trough augers convey up to 50 t/h over a distance of up to 20m.

Benefits

- Screw shaft is mounted on bearings, so wear on the auger is avoided during idling.
- Many solutions using standard components.
- Closed trough as standard.
- Conveys in both directions

- Multiple inlets can be fitted to the same unit.
- Multiple outlets can be fitted to the same unit.
- Outlets are controlled manually, either directly or through pulleys.

	DTA 152	DTA 205	DTA 254
Capacity t/hour 700 kg/m³ 15% H ₂ O	20	30	50
Maximum length, m	20	20	20
Maximum conveying length, m	19.5	19.4	19.3
Diameter of auger screw, mm	133	180	230
Trough dimension ext. w x h, mm	204 x 210	267 x 275	325 x 375
Material thickness troughs, mm	2.0	2.0	2.5
Connection on outlets	OK 160	OK 200	OK 200
Transmission		Belt drive	
Motor power, kW	1.1 - 5.5	1.1 - 5.5	2.2 - 7.5

DGS / DGA / DGC Grain Augers










Inlet with capacity control for DGA auger.



DGS 254 auger with gear motor and capacity regulation on inlet.



Intermediate bearing for DGS auger.

These augers are economical solutions for grain conveying and can be fitted at any angle from horizontal to vertical. Conveying capacity up to 90 t/h. The smaller sizes are highly mobile.

Kongskilde offers

- DGA 102, DGA 127 and DGA 152 with belt drive and motor mounted at auger outlet.
- DGC 102, DGC 127 and DGC 152 with inlet hopper, wheeled stand and motor mounted at outlet. Max overall length 6 m.
- DGS 205 and DGS 254 with galvanized surfaces
- DGS 205 grain cannon with belt drive. Motor and belt drive are mounted at the auger's inlet (easy to fit wheeled stand).
- Range of connectors and hoppers for optimum usage.
- Capacity control on the inlet.

		DGA/DGC 102	DGA/DGC 127	DGA/DGC 152	DG\$ 205	DG\$ 254
Capacity t/hour 700 kg/ m³ 15%	Horizontal	16	26	40	60	90
	45° inclination	10	17	28	42	72
H ₂ O	Vertical	5 / -	8 / -	14/-	21	46
Conveying (foot with h	~	12.5 / 6	12.5 / 6	12.6 / 6	11.8	11.7
Ø auger pi ext./thickne		102 1.5	127 2	152 2	205 3	254 3
Diameter of auger screen		85	108	133	180	230
Connection	n on outlets	OK 160	OK 160	OK 200	OK 200	Q24/ FK250
Revolutions shaft rpm	s on screw	1000	800	700	450/400	400
Transmission		Belt drive	Belt drive	Belt drive	Belt Drive/ gear	Gear
Motor pow	er, kW	1.5 - 4.0	2.2 - 4.0	3.0 - 5.5	3.0 - 7.5	3.0 - 11.0

Kongskilde OK Pipe Systems





Bolt coupling and quick release coupling for assembly of pipe components.



Assembly of pipes with quick release coupling.



Wide range of pipe components for simple construction of pipe systems.



Pipe assembly for filling outdoor steel

OK pipe systems

Access to an efficient pipe system is essential for the provision of high-performance conveying systems. Kongskilde's OK 160 and OK 200 pipe range is built to meet conveying requirements.

Kongskilde offers

- OK 160 and OK 200 are standard pipe systems.
- OKR 160 and OKR 200 are reinforced pipe systems greater material thickness.
- OKX 160 bends with hardened wear surfaces providing high durability and long life.

Benefits

- Quick release couplings for pipelines, when frequent repositioning is needed.
- Bolt couplings for permanent pipeline installation.

Kongskilde Industries A/S



When this year's harvest is in house, it is essential that the crop is handled and stored carefully to preserve its agricultural value. The Kongskilde grain product programme offers farmers equipment that lives up to this and suits both small and large farms.

The Kongskilde grain product programme includes:

- Pneumatic transport
- Mechanical transport
- Cleaning and weighing
- Drying
- Storage
- Complete system solutions
- Measurement equipment and accessories
- Heat sources oil and gas burners and electric heaters
- Straw Drying

The solutions are based on pneumatic or mechanical transport, storage in floor stores or steel silos, tunnel or circulation dryers and many other details.

When cold and damp are damaging crops and creating unnecessary costs, Kongskilde mobile heaters can provide heat to overcome the problem easier and cheaper than you would think.

Sensor spheres placed in cereal and seed stores monitor the crops around the clock so the high heat does not damage them, while at the same time achieving efficient drying, traceability, quality assurance, self-monitoring and stock inventory of the crops.

Kongskilde is a company with strong traditions, as well as innovative brands, and is today known for its development of products that contribute to the efficiency of modern agriculture. Kongskilde is known for its special expertise in installations for conveyance, drying, storage and cleaning of grain and other crops, and for drying of big bales. In addition, Kongskilde offers a comprehensive range of mobile heat sources for drying tasks and heating in agriculture, construction and industry.

Kongskilde was established in 1949, when mechanisation of agriculture began to be felt in Denmark. The company's first products were cereal blowers, tine harrows and mobile heaters. These products, which at the time set new standards, still form the basis of much of Kongskilde's business in agricultural implements and grain handling equipment.

Today, Kongskilde has become a "full-line" business in tillage, grass machinery, diet mixers and grain handling facilities. The company is represented with subsidiaries in 13 countries and with manufacturing facilities in five countries.



Kongskilde Industries A/S

Tel. +45 33 68 35 65

mail@kongskilde.com

www.kongskilde.com

